BRITISH RAILWAYS

(WESTERN REGION)

(For the use of the Employees only)

Notice to Trainmen, etc.

EXETER
RESIGNALLING
STAGE 4A
BRIDGWATER (exclusive)/
ATHELNEY (inclusive)—
TAUNTON EAST JUNCTION
(exclusive)

Friday, 4th April to Monday, 7th April, 1986

EXETER MAS-STAGE 4A

The staff of the R.S. & T.E. and R.C.E. Departments will be engaged in resignalling works from 21.30 hours, Friday 04.04.86 until 07.00 hours, Monday 07.04.86. On completion the following arrangements will come into use between Taunton East Junction (excl.) and Bridgwater (excl.) and between Cogload Junction (inc.) and Athelney (inc.)

1. SIGNALLING

The following signal boxes and associated equipment will be taken out of use: -

Cogload Athelnev

New signalling will be brought into use as shown on the attached diagram. Where a signal has more than one route, the routes are shown on the attached diagram.

- (a) Taunton East Junction (TE) Down Distant signal, number TE. 147, will be repositioned approximately 120 yards nearer Taunton in straight post, 4-aspect form, with the red and top yellow aspects out of use.
- (b) The red aspects on signals TE. 147R and UM. 160R will remain out of use until further notice.
- (c) Both yellow aspects on signal DM. 159 will remain out of use until further notice.
- (d) Existing signals DM. 155, DM. 157 and UM. 156 will become controlled signals and re-numbered E. 110, E. 112 and E. 195 respectively.

2. SYSTEM OF SIGNALLING

The existing Absolute Block working between Taunton East Junction, Cogload and Athelney will be replaced by Track Circuit Block working between the area of new signalling (controlled from Exeter) and Taunton East Junction, Bristol and Westbury signal boxes.

3. TELEPHONES

All stop signals in the area of new signalling will have direct telephone communication with Exeter (E) signal box. The existing signals UM. 155 and DM. 154 will have their direct telephone communication transferred from Bristol to Exeter signal box.

Hyde, Outwood, Newcotts, Cutts Drove, Hollymoor and Athelney level crossings will have direct telephone communication with Exeter signal box.

Broomhay level crossing will have direct telephone communication with Taunton East Junction signal box.

4. A.W.S.

A.W.S. will be provided on all signals capable of displaying a main aspect (except signal TE. 22).

5. LEVEL CROSSINGS

Athelney level crossing will be converted to an automatic half-barrier crossing monitored from Exeter signal box.

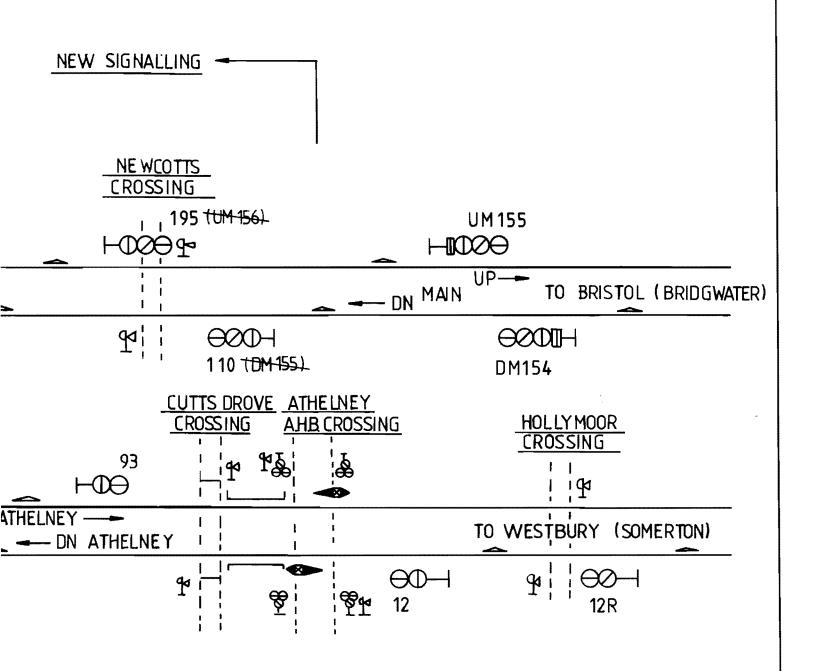
125 House SWINDON

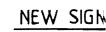
April 1986

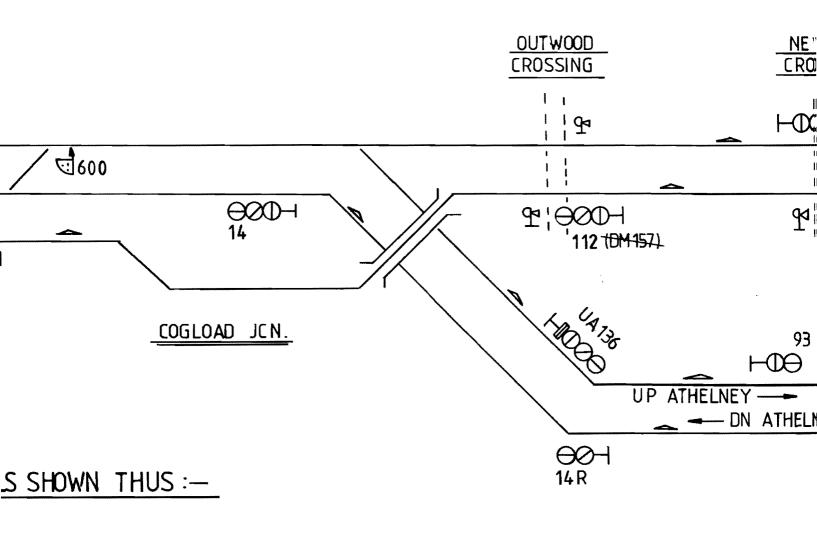
R. J. POYNTER

Regional Operations Manager SWINDON

Ref. 95/TS/1116







gnal Number oute Number

estination

umber of Signal ahead.

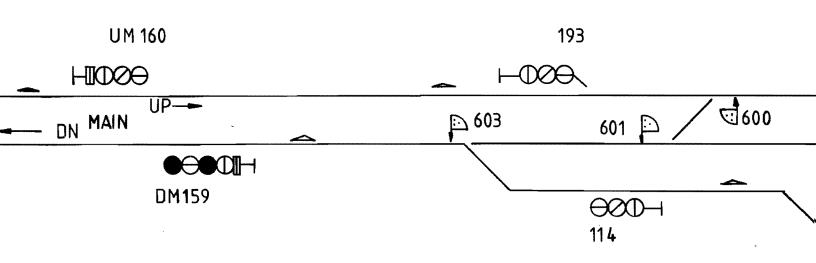
ass of Aspect M-Main

ype of Route Indication — JI Junction Indicator

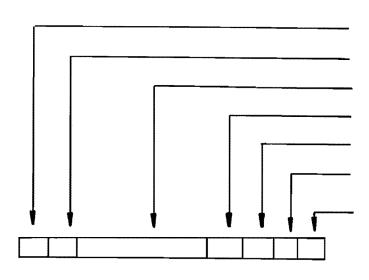
oute Indication Displayed

	193	Α	UP BRISTOL	195	М		_	ĺ
		В	UP ATHELNEY	U A 136	M	J	4	l

K 01	A	UP	BRISTOL	195
DUI	В	UP	ATHELNEY	UA136



ROUTES OF CONTROLLED SIGNALS SHOWN THU




Signal Number Route Number

Destination

Number of Signal at Class of Aspect M-

Type of Route Indica

Route Indication Dis



—	UM ⊢•€€	BROOMHAY 160 R CROSSING CROSSING	HYDE CROSSING	•
R (TAUNTON)		-		
+6 □□□ →6 □□□	● (TE)147	9	(TE)147R	

KEY TO SYMBOLS

(TE)

Junction Indicator
Yellow
Green
Yellow.
Red.

Automatic Signal.

Inductor


Crossing Road warning lights.

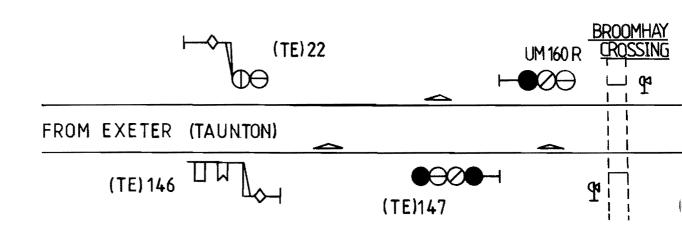
Barriers

Telephone

Ground shunt signal

Taunton East.





KEY TO SYMBOLS

6	junction Indicator Yellow.
	Green. Yellow. (If black – Aspect out of use Red.
	Automatic Signal
	ratomatic orginat.
	Inductor
⊕ ⊖ \$_	Crossing Road warninglights.
	Barriers
⁴	Telephone
<u>a</u> _	Ground shunt signal
(TE)	Taunton East.